

Wall-Mount Mixer Panel /Valve Cartridge

DP354(chromium)/ DP354#PG(gold) DV105R(on/off switch)

DP355(chromium)/ DP355#PG(gold) DV104(2 spray switch/ on/ off switch)

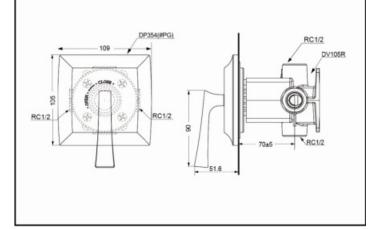
DP356(chromium)/ DP356#PG(gold) DV351(3 spray switch)

DP357(chromium)/ DP357#PG(gold) DV357(2 spray switch)



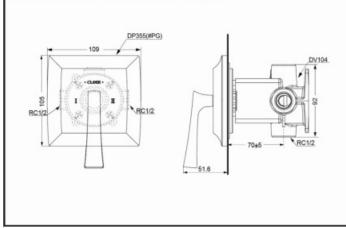
DP354(#PG)+DV105R

Wall-Mounted Mixer Panel + Valve Cartridge (CII Classical Series)



DP355(#PG)+DV104

Wall-Mounted Mixer Panel + Valve Cartridge (CII Classical Series)



*TOTO(CHINA) CO., LTD. All rights reserved.

DP354/DP354#PG DV105R

DP355/DP355#PG DV104

DP356/DP356#PG DV351

DP357/DP357#PG DV357

FEATURES

• Simple surfaces harmonize well with the complex shape.

• Smooth curves and profiles make a sensitive and graceful classical feel.

SPECIFICS

Water Supply: 0.05MPa(dynamic pressure) ~0.75MPa(static pressure)

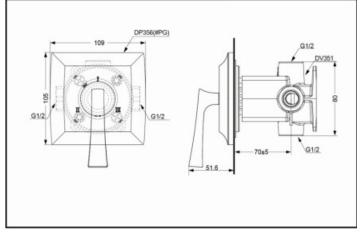
OTHERS

Series: CII Classical Series

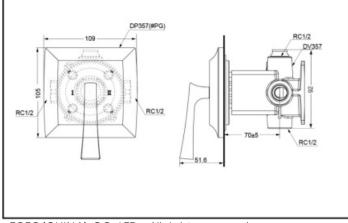


DP356(#PG)+DV351

Wall-Mounted Mixer Panel + Valve Cartridge (CII Classical Series)



Wall-Mounted Mixer Panel + Valve Cartridge (CII Classical Series)



*TOTO(CHINA) CO., LTD. All rights reserved.