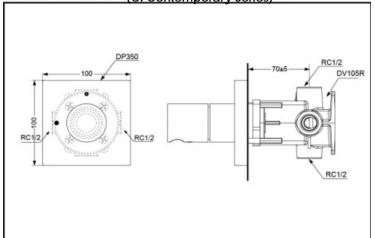


Wall-Mount Mixer Panel /Valve Cartridge

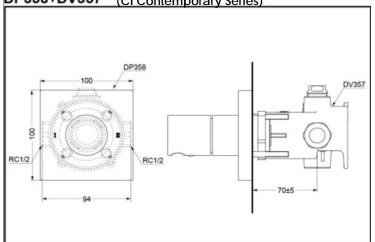
DP350/DV105R (ON/OFF switch) DP358/DV357 (2 spray switch) DP347/DV104 (2 spray switch/ ON/OFF switch) DP351/DV351 (3 spray switch)



Wall-Mounted Mixer Panel/ Valve Cartridge (CI Contemporary Series)



Wall-Mounted Mixer Panel/ Valve Cartridge
(CI Contemporary Series)



*TOTO(CHINA) CO.,LTD. All rights reserved.

DP350/DV105R DP358/DV357 DP347/DV104 DP351/DV351

FEATURES

- Elegant profile creates simple bathing environment.
- Clean vivid appearance design.

SPECIFICS

Water Supply:

0.05MPa(dynamic pressure) ~ 0.75MPa(static pressure)

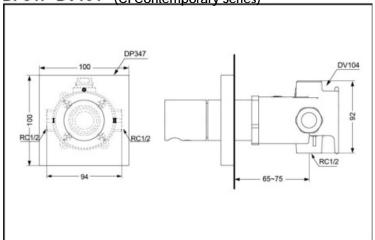
OTHERS

Series: CI Contemporary Series

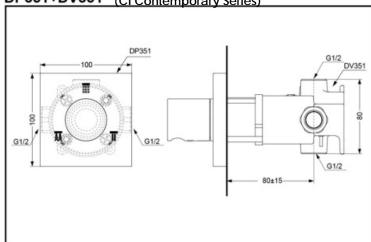


Wall-Mount Mixer Panel /Valve Cartridge

Wall-Mounted Mixer Panel/ Valve Cartridge (CI Contemporary Series)



Wall-Mounted Mixer Panel/ Valve Cartridge (CI Contemporary Series)



*TOTO(CHINA) CO.,LTD. All rights reserved.